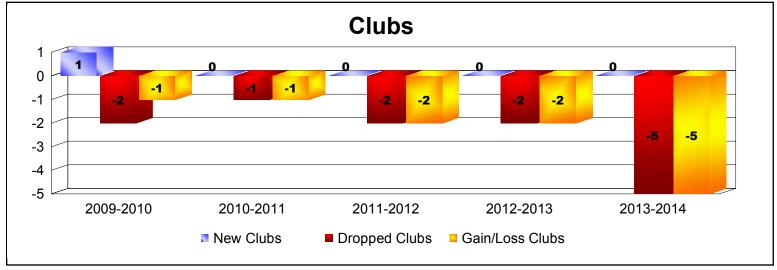
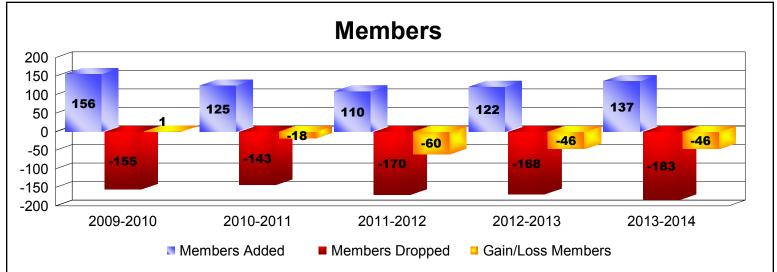
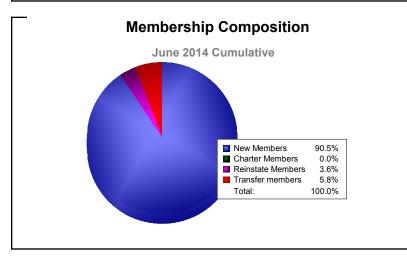
District 37 S

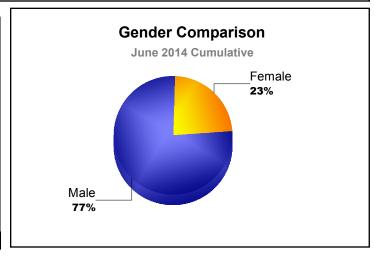
As of June 2014 Cumulative

Year	New Clubs	Dropped Clubs	Gain/ Loss Clubs	New Members	Charter Members	Reinstate Members	Transfer Members	Total Member Added	Total Members Dropped	Gain/ Loss Members
2009-2010	1	-2	-1	120	23	6	7	156	-155	1
2010-2011	0	-1	-1	114	0	6	5	125	-143	-18
2011-2012	0	-2	-2	101	0	6	3	110	-170	-60
2012-2013	0	-2	-2	107	0	11	4	122	-168	-46
2013-2014	0	-5	-5	124	0	5	8	137	-183	-46
Average	0	-2	-2	113	5	7	5	130	-164	-34









MBR0065 Page 1 of 1 9/2/2014 12:30:55PM